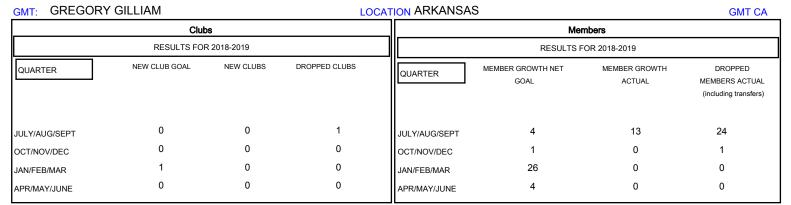
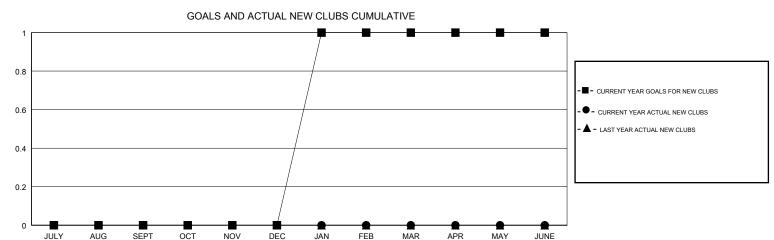


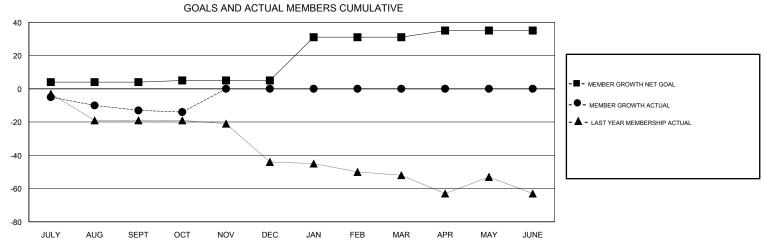
MONTHLY MEMBERSHIP PROGRESS REPORT

District 7 N

Results as of: 10/31/2018







DROPPED CLUBS: 1		6 CLUBS OF 32 ADDED 1 OR MORE NEW MEMBERS	GENDER DISTRIBUTION MALE 407 (61.39%) FEMALE 256 (38.61%)	
DROPPED MEMBERS			Women Percentage Fiscal Year Goal: 35%	
DECEASED	2	CLICK HERE FOR CUMULATIVE MEMBERSHIP DATA	TOTAL FAMILY UNIT MEMBERS	153
CLUB CANCELLED	0			78
OTHER	23		FAMILY MEMBERS PAYING HALF DUES	
TOTAL	25			